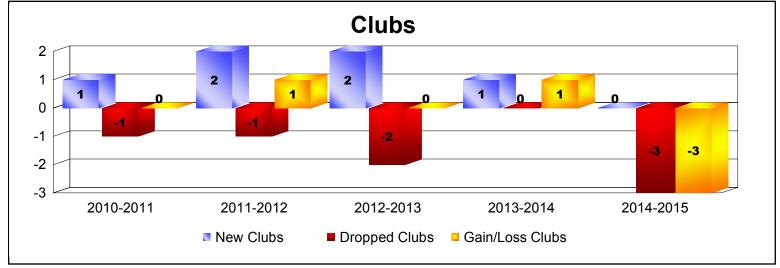
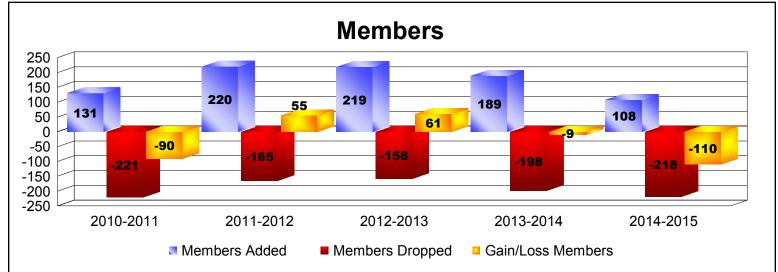
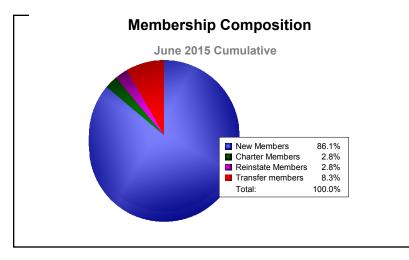
District 12 I

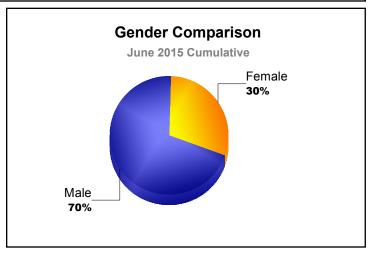
As of June 2015 Cumulative

Year	New Clubs	Dropped Clubs	Gain/ Loss Clubs	New Members	Charter Members	Reinstate Members	Transfer Members	Total Member Added	Total Members Dropped	Gain/ Loss Members
2010-2011	1	-1	0	95	27	0	9	131	-221	-90
2011-2012	2	-1	1	165	45	4	6	220	-165	55
2012-2013	2	-2	0	97	110	6	6	219	-158	61
2013-2014	1	0	1	135	42	6	6	189	-198	-9
2014-2015	0	-3	-3	93	3	3	9	108	-218	-110
Average	1	-1	0	117	45	4	7	173	-192	-19









MBR0065 Page 1 of 1 7/23/2015 9:11:55AM